

**Trinity College Dublin** Coláiste na Tríonóide, Baile Átha Cliath The University of Dublin

### The Irish Longitudinal Study on Ageing:

### **IMPACTING SCIENCE and TECHNOLOGY**

**Richard Reilly** Professor of Neural Engineering

### **Health Innovation in Ageing**

#### Innovation in understanding ageing process

mathematical analysis, biomedical methods, genetics

#### Technological change

- Precision measurement, better evidence
- role of technology is to improve the cost-effectiveness of delivery of care, not to replace it.

#### Substitution of old treatments with novel ones

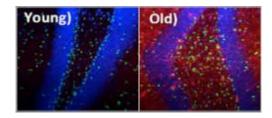
improved health outcomes

#### **Expansion of innovative treatments**

- Increase in diagnosed and treated patients, improved health outcomes
- demand & supply match

#### **Business & growth opportunities**

pharmaceutical, medical devices & products sectors



$$f(z_0) = \frac{1}{2\pi i} \oint_C \frac{f(z)}{z - z_0} dz$$

$$(z) dz = 2\pi i \sum_{n} \operatorname{Res} \left[ f(z_n) \right]$$



### **TILDA:** Precision measurement → better evidence

Health screening of functional and cognitive abilities

#### Questionnaire data

• wide-ranging

#### **Health Centre data**

- Cognition/Neuropsychological
- Cardiovascular function
- Strength and Bone Density
- Gait, Balance and Sensory function
- Macular Degeneration







### **Cardiovascular Assessment**

#### A major successes of the TILDA health assessments

 number of new insights into role of cardiovascular function and disease determined on analysis data collected in TILDA Wave1

# Provide a more detailed picture of the circulatory system and its response to stressors

- ECG
- Blood Pressure

New analysis methods to analyse cardiovascular data

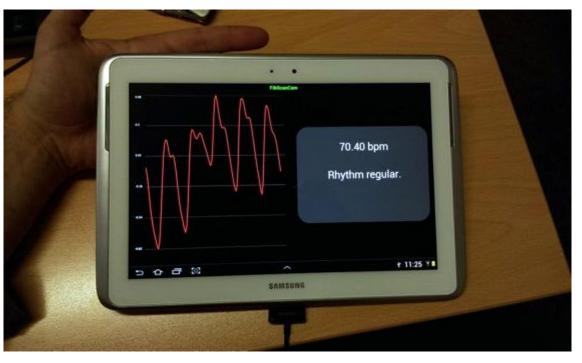


# Scale and Capacity from small scale to large scale





**Atrial Fibrillation** 



### **Cardiovascular Assessment**

Current phase of data collection in TILDA

#### Near-infrared spectroscopy (NIRS)

- New measure has been introduced into TILDA
- Allows measurement of blood flow through brain along with measurements of the central cardiovascular system.
  - specifically important when moving from sitting to standing
  - neurocardiovascular changes complicated by co-morbidity/polypharmacy

#### Challenge

 Combining these measurements greatly increases the information content, therefore need for new mathematical modelling methods to optimally analyse this data.

#### Translation into the Falls and Blackout Unit in St James's Hospital

 New models of cardiovascular system and the NIRS measurement translated into the Falls and Blackout Unit to probe and explain the epidemiology of faints and falls.







### **Monitoring of Activity**

Current phase of data collection in TILDA

#### Wrist-worn activity monitor

- Wrist-worn activity monitor
- Ongoing data collection, 2000 participants projected
- 7 days of recording, 300 records per second

#### Data type

- acceleration in 3 axes,
- physical activity intensity
- sleep/wake measurements.
- Ambient light & temperature sensor provides valuable information about subject's environment







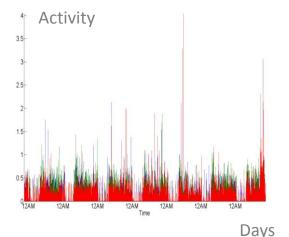
### **Monitoring of Activity**

Current phase of data collection in TILDA

#### **Outcome Measures**

- Physical activity levels
  - times and patterns of activity, different types of activity, sedentariness
- Sleep measures
  - daily sleep times + length, napping, sleep disturbance
- Integration with TILDA dataset for health outcomes
  - Allows investigation how these detailed measures of physical activity affect health outcomes over the course of ageing.





### **Monitoring of Activity**

Current phase of data collection in TILDA

#### Data infrastructure

 devices provide considerable volumes of information but present a big challenge to develop methods for interpreting data.

#### Algorithm development

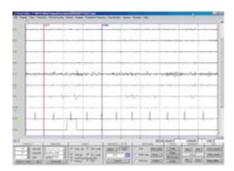
- New mathmatical methods to process data efficiently as possible.
- New mathmatical methods to integrate activity data with other measures of health.

#### Software for epidemiological studies

- TILDA is collaborating with other studies (ELSA) and manufacturers of monitoring devices (Axivity, Openmovement) to bring TILDA analysis methods to their studies and devices.
- Allowing widespread use of developed analytical methods.

#### Activity

Actually 	1	I	1	1	1	
1	ini.	in Ablack	alai	and the	<b>Lititu</b>	(h.hí
· Llun	1.144	فللشاق	Mille	1. mil	بناغله	M.
1 Julia	1 4844	بتنامله	and an else	hided	ويعتبنه	Lalia I
1 Salation	hibuit	ALC: NO.	Mi blat		N MARLAN	144
Allen	interio di	di di di di	in last	L Anima	للطنيقد	أدغا
P. Jak	ويغطعه	فتختف			فلنتصاب	<u>ا الم</u>
· herebb	. dila	dutite	M LIG	head		







### Neuroimaging brain activity

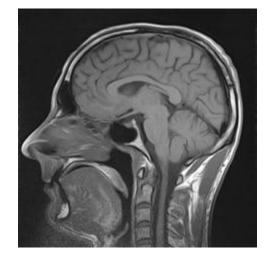
Current phase of data collection in TILDA

MRI for structural & functional brain health measurements

**600 TILDA participants** 

Ongoing data collection in collaboration with Centre for Advanced Medical Imaging (CAMI) in St. James's hospital







### Neuroimaging brain activity

Current phase of data collection in TILDA

#### **Outcome Measures**

- Structural Brain Integrity
- Functional Brain Mapping providing connnectivity information

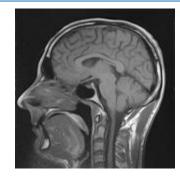
#### How brain changes its structure with age? How brain changes affect function in all areas of life?

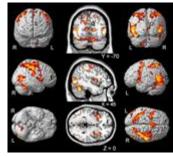
### **Analysis Methods**

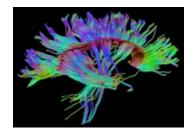
- New data processing algorithms to generate meaningful comparable measures and link them to the TILDA dataset

#### **Cardiovascular Reactivity**

- a novel approach to study the effect of transient hypo-oxygenation on the brain has also been included
- Provides a means to understand how orthostatic hypotension may affect the brain and the long-term consequences of living with such a condition









### **Innovative Treatments**

Using knowledge from TILDA for new treatments







#### Multisensory integration using Virtual Reality and neuroimaging

FP7 funded project investigating use of high resolution VR in diagnosis but also as an intervention in Fear of falling (FOF) and Freezing of gait (FOG)

**Customisable interventions for patients** 

Customisable by clinican

# **Cochlear Implants for restoration of hearing**

Using knowledge from TILDA for new treatments

#### **Cochlear Implants**

• Artificial hearing device, designed to produce useful hearing sensations by electrically stimulating nerves inside the inner ear.

#### How does it function?

• Electrical stimulation consists of a series of voltage pulses delivered at specific electodes with a specific frequency.

#### Typical for younger childer and adults

Older adults also now being implanted more regularly



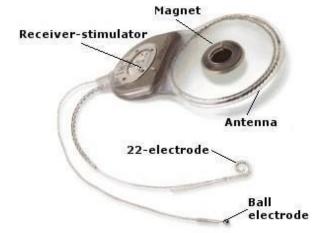


Figure 1. The internal component of the cochlear implant

# **Cochlear Implants for restoration of hearing**

Using knowledge from TILDA for new treatments

#### **Cognitive Spare Capacity**

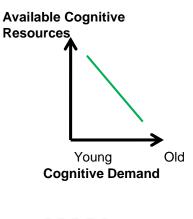
- Older Cochlear Implant users find it particularly difficult to follow speech in noisy environments.
- May be due to a reduced cognitive spare capacity as we age.


Higher stimulation pulse rate is correlated with higher cognitive load, and consequently with diminished cognitive spare capacity in older CI users.

• Thus by reducing the stimulation pulse rate the CSC can be increased allowing users to more easily engage in language processing

#### Endpoint of this clinical study

- to identify correlates of cognitive performance with stimulation rates that can be used as objective measures in clinical care.
- National Cochlear Implant Program at Beaumont Hospital and Cochlear Ltd







### IMPACT

**EIT Health** promotes entrepreneurship and innovates in healthy living and active ageing

- Aim to improve quality of life and healthcare across Europe
- 140 partners across Europe.

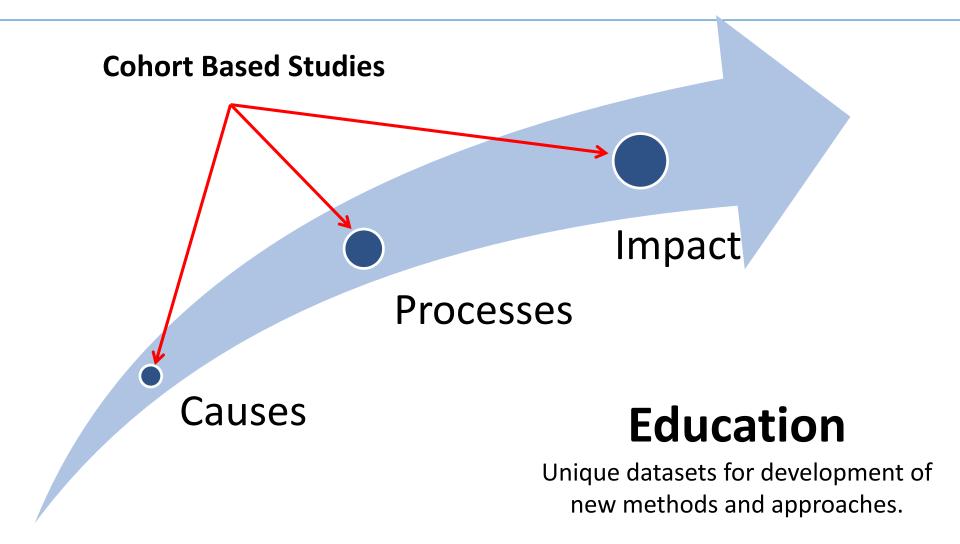
### Excellent partnership across Europe





http://eithealth.eu

### **TILDA impacting science**





# Trinity College Dublin Coláiste na Tríonóide, Baile Átha Cliath

The University of Dublin

# **Thank You**



## **TILDA** future

Can we find neural correlates of complex behaviour not just simple behaviours?

Linking neural activity and behaviour.

What scale should we be looking at? micro, macro or meso?

Can we model large scale populations with TILDA data acquired? Can we predict future healthcare status based on these models?

Should we using Social Networks to gather information?

What will be the titles of publications in 2020 or 2025?